Incidence of commuting accidents among non-physician staff in a large French university hospital centre from 2012 to 2016

Alexandre Ponsin^{a,*}, Emmanuel Fort^b, Martine Hours^b, Barbara Charbotel^{b,c} and Marie-Agnès Denis^{b,d} ^aService de Médecine et Santé au Travail, Hospices Civils de Lyon, Pierre Bénite, France ^bUMRESTTE UMR T9405, F-69373, Université Claude Bernard Lyon 1, University of Lyon, IFSTTAR, Lyon, France

^c*CRPPE de Lyon, Hospices Civils de Lyon, Centre Hospitalier Lyon Sud, Pierre-Bénite, France* ^d*Service de Médecine et Santé au Travail, Hospices Civils de Lyon, Bron cedex, France*

Received 18 May 2021 Accepted 27 July 2022

Abstract.

BACKGROUND: Traffic road crashes are the leading cause of fatal crashes at work. The circumstances of work-related road accidents have been a regular focus of study, but there is still a lack of knowledge about commuting accidents.

OBJECTIVE: The aims of this study were to estimate the overall incidence of commuting accidents for non-physician professionals in a major French university hospital, by gender and different professional categories, and to assess its evolution over a 5-year period.

METHODS: A descriptive analysis was performed on 390 commuting accidents from 2012 to 2016 extracted from the university hospital's occupational health service. Incidences of commuting accidents were calculated according to gender, occupational categories, and years. Crude relative risk (RR) for the association of commuting accidents with gender, occupational categories, and year of the accident was also estimated using log-binomial regressions.

RESULTS: The annual incidence ranged from 354 to 581 accidents per 100,000 employees. Compared with administrative staff, the relative risk (RR) for commuting accidents for service agents was 1.6 (95% confidence interval (CI): 1.1–2.4) and for auxiliary nurses and childcare assistants was 1.3 (95% CI: 1.0–1.9). Nursing executives had a non-significantly lower RR of 0.6 (95% CI: 0.3–1.5).

CONCLUSION: The increased risk observed for the auxiliary nurses and childcare assistants and for the service agents may be related in part to the fatigue caused by work schedules, long commuting distances, physical work, and psychological burden.

Keywords: Occupational accidents, road accident, incidence, health personnel, hospital

1. Introduction

Traffic road crashes are the leading cause of fatal crashes at work, accounting for nearly 44% of work-

related crash fatalities in France compensated by the French National Health Insurance Fund for Salaried Workers in 2012. Of these, 31% occurred while commuting from home to work [1]. The circumstances of work-related road accidents have been a regular focus of study [2–5], but there is still a lack of knowledge about commuting accidents. In France, commuting-related road crashes have increased by

^{*}Address for correspondence: Alexandre Ponsin, Service de Médecine et Santé au Travail, Hospices Civils de Lyon, 165 Chemin du Grand Revoyet, 69495 Pierre Bénite, France. E-mail: alexandre.ponsin23@gmail.com.

1.5% from 2001 to 2016 [6]. Commuting road accidents are generally less serious than on-duty road accidents or private road accidents [7]. However, victims of work-related accidents were more often on sick leave and although the length of sick leave was higher for work-related accidents than for private accidents, in a multivariate analysis the type of road accident was not a significant factors to explain the time to return to work [8]. The French occupational accidents and diseases insurance fund (AT/MP) calculated that the part attributable of work accidents to commuting accidents represented almost 11% of the benefits paid by this insurance for workers [9]. In the French hospital sector, there were 2,226 commuting road crashes between home and work in 2015 that resulted in 68,431 days of sick leave, which is an average of 49.6 days per injured employee according to the national pension fund for local government employees [10]. This represents a significant social cost for the individual, the employer and society.

Road crashes are fortunately not very frequent, for example in the French Rhône department, the incidence rate of personal crash (all types of crashes and all degrees of severity) calculated from data from the Rhone Road Accident Victims Register averaged 437 per 100,000 inhabitants between 1996 and 2016. These data showed an over-representation of carers' professions among victims of work-related road crashes [4]. At the national level, a 16.8% increase in work-related road crashes was also observed between 2001 and 2014 in the health sector [11].

The objective of this study was to estimate the incidence of commuting road crashes for all employees from the university hospital "Hospices Civils de Lyon", excluding doctors for whom data were not available. This university hospital is the second largest university hospital in France and one of the largest employers in the Lyon region with some 23,000 employees, including 5000 physicians. In addition, we assessed the evolution over five years from 2012 to 2016 and calculated the incidence and its evolution by gender and for different professional categories.

2. Materials and methods

2.1. Study population and data on commuting road crashes

The dossiers for permanent and contract nonphysician staff employed on 01 January each year from 2012 to 2016 were obtained from the hospital's information technology department (Hospices Civils de Lyon). All commuting road crashes are recorded either during an occupational medicine consultation or by the medical service after reception of the medical certificate and the administrative declaration and this information is available to the occupational medicine physician. Using the occupational health software, Chimed[©], data on commuting road crashes for all non-physician hospital workers recorded from 2012 to 2016 were extracted from the medical service file. All work accidents with sick leave are recorded. Work accidents without sick leave could be underreported, mostly for a commuting road crash.

The commuting road crashes file had previously been reviewed to eliminate crash involving medical personnel, and to check that the code for a commuting road crash was correctly assigned (Fig. 1). A commuting road crash was classified as: without a vehicle, with a 4-wheel vehicle, with a 2-wheel vehicle (motorised or not), or pedestrian hit by a vehicle.

2.2. Categories of non-medical staff

Employees in the commuting road crash file were divided into nine homogeneous groups based on occupational risk exposure:

- administrative staff
- service agents
- anaesthetist nurses, operating theatre nurses and midwives
- laboratory and pharmacy staff and their supervisors
- socio-educational, animators, dieticians, occupational therapists, physiotherapists, electroradiology technicians and all paramedical staff in contact with patients, and their supervisors
- auxiliary nurses and childcare assistants
- nursing executives, specialized nursing executives, midwife managers
- nurses and childcare nurses
- technical staff

This same classification was used to determine the total numbers for each category per year.

2.3. Statistical analyses

A descriptive analysis of the commuting road crashes between 2012 and 2016 was performed. Then, the incidence of commuting road crashes was calculated, according to gender, occupational cat-

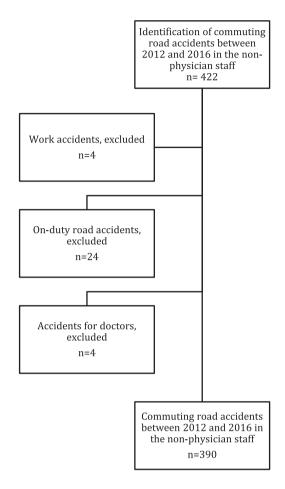


Fig. 1. Flowchart of the selection of the study population.

egories and year. The evolution of the number of crashes over the years was assessed by the Cochran-Armitage Chi² trend test. Finally, crude relative risk (RR) and Wald 95% confidence intervals for the association of commuting road crash with respective to gender, occupational categories and year were estimated on log-binomial regression [12] using the GENMOD procedure in the SAS statistical package (version 9.4) with the DIST = BINOMIAL and LINK = LOG options.

2.4. Ethical considerations

The Chimed©file was registered in the National Commission for Data Protection and Liberties (CNIL-France) register under number 07-3. As the personal data contained in the occupational health software were accessible only by the occupational physician, the protocol was approved by the university hospital's ethics committee and did not require approval by the committee for research involving human subjects. The study was reported on the clinicaltrials.gov registration system: number NCT04600908.

3. Results

In this descriptive cross-sectional study, 390 commuting road crashes recorded between 2012 and 2016 for non-medical staff were analysed, for a total population of 17,737 on 1st January 2012 and 17,546 on 1st January 2016 (78% women). The average age of those who had commuting road crash was 41 years, and 78% (305/390) were women (Table 1). The majority of the crashes involved a 4-wheel vehicle (303/390, 78%), 63/390 (16%) involved a motorised or non-motorised 2-wheel vehicle, and 17/390 (4%) were pedestrians. Most of the victims (59%) had one crash during the study period, however, 7.2% had six or more crashes over the period (i.e., more than one crash per year) and 4(1%) had 8 or 9 crashes. The crashes occurred mostly during the week (86%) with 75% occurring during the day.

There was a significant decrease in the number of commuting road crashes in the first four years (p=0.04) with an increase in the last year, although this trend was not significant over the five-year period (p=0.3) (Table 2). The average annual incidence rate for the period was 443 crashes per 100,000 employees, with significant differences between genders (Fig. 2). For men there was an increased risk in 2016 compared with 2012 (RR = 3.7, 95% CI = 2.0-7.0) (Table 2). The commuting road crash risk for women was stable over the study period, except in 2016, when it increased slightly. The incidence rate varied by professional category, ranging from 156 crashes per 100,000 employees for anaesthetists, operating theatre nurses and midwives (RR = 0.6, 95%) CI = 0.3 - 1.2) to 628 crashes per 100,000 employees for service agents (RR = 1.6, 95% CI = 1.1-2.4) with the administrative staff as a reference. Auxiliary nurses and childcare assistants also have an increased risk of crash (RR = 1.3, 95% CI = 1-1.9).

The risk of commuting road crash for service agents was highest in 2014 (RR = 2.7, 95% CI = 1.0-7.0), and in 2016 for auxiliary nurses and childcare assistants (RR = 2.2, 95% CI = 1.1-4.5) (Table 3 and Fig. 3).

		n	%
Gender	Female	305	78.2
	Male	85	21.8
Marital status	Single	84	21,5
	Married	181	46,4
	Other	125	32,1
Professional	Administrative staff	50	12.8
categories	Service agents	44	11.3
	Anaesthesia nurses, operating theatre nurses and midwives	9	2.3
	Laboratory or pharmacy staff and their supervision	20	5.1
	Socio-educators, animators, dieticians, occupational therapists, physiotherapists, electro-radiology technicians and all paramedics in contact with patients and their supervisors	18	4.6
	Auxiliary nurses and childcare assistants	101	25.9
	Nursing executives, specialized nursing executives, midwife coordinators	5	1.3
	Nurses and childcare nurses	101	25.9
	Technical staff	42	10.8
Year of commuting	2012	82	21.0
accident	2013	75	19.2
	2014	69	17.7
	2015	62	15.9
	2016	102	26.2
Day of commuting	Monday	63	16.2
accident	Tuesday	72	18.5
	Wednesday	59	15.1
	Thursday	71	18.2
	Friday	70	17.9
	Saturday	25	6.4
	Sunday	30	7.7
Time of commuting	Day (7am – 8pm)	292	74.9
accident	Evening $(20 h - 24 h)$	67	17.2
	Night $(00 h - 7 h)$	31	7.9
Mode of commuting	No vehicle involved	7	1.8
accident	With 4-wheel vehicle	303	77.7
	As a pedestrian hit by a vehicle	17	4.4
	With a motorised or non-motorised 2-wheel vehicle	63	16.1
Status of commuting	Declared	109	27.9
accident	Declared with sick leave	274	70.3
	Received care from the medical service	7	1.8
Number of accidents	1	230	59.0
	2	77	19.7
	3	29	7.4
	4	24	6.2
	6 and more	30	7.7

Table 1 Description of population and commuting accidents

4. Discussion

The annual incidence of commuting road crashes per 100,000 employees in our university hospital ranged from 354 to 581, with no significant trend over the five-year study period. In the region where the hospital is situated, the average annual incidence of all severity commuting road crash for workingaged individuals (16 to 65 years old) who received care in a public or private hospital during the period 2012 to 2016 was 127 per 100,000, which is three times lower than the average incidence observed in this present paper [13]. The majority of commuting road crashes occurred during the day between 7am and 8pm (74.9%), a trend also found observed in the hospital sector on a national level [10].

Although we did not observed any significant excess risk of commuting road crash by gender in our population, the rate has been reported to be higher for men in other countries, such as Spain or Australia [14, 15]. According to the Rhône Register of Road Traffic Accident Victims, men are more likely to use twowheelers, a mode of transport more likely to cause crash, a finding also found at the national level [13]. In our population, 16.1% of the commuting road crashes involved a 2-wheel vehicle compared with 77.7% that

 Table 2

 Incidence rate of commuting accidents per 100,000 persons and relative risks by year, gender and occupational categories, from 2012 to 2016

		Incidence rate per	Relative risk
		100,000 persons	(95% CI)
		(95% CI)	
Year	2012	462 (362 - 562)	1
	2013	425 (329 - 521)	0.92 (0.67 - 1.26)
	2014	393 (300 - 485)	0.85(0.62 - 1.17)
	2015	354 (266 - 442)	0.76 (0.55 - 1.06)
	2016	581 (469 - 694)	1.26 (0.94 - 1.68)
Gender	Female	441 (194 - 689)	1
	Male	449 (0 - 926)	1.02 (0.8 - 1.29)
Female	2012	474 (359.6–588.3)	1
	2013	389.7 (285.8-493.7)	0.82 (0.57-1.18)
	2014	391.8 (287.3-496.2)	0.83 (0.58-1.18)
	2015	400 (294.3-505.7)	0.84 (0.59–1.21)
	2016	551.3 (427.4-675.3)	1.16 (0.84–1.62)
Male	2012	419.7 (214.1-625.4)	1
	2013	552.8 (195.6-596.5)	1.32 (0.69-2.52)
	2014	396.1 (195.6-596.5)	0.72 (0.35-1.45)
	2015	184.8 (47.9–321.8)	0.47 (0.19-1.13)
	2016	691.3 (425.6-957)	3.74 (2.01-6.96)
Professional	Administrative staff	395 (0 - 942)	1
categories	Service agents	628 (0 - 1555)	1.59 (1.07 – 2.37)
	Anaesthesia nurses, operating theatre nurses and midwives	156 (0 - 781)	0.59 (0.29 – 1.2)
	Laboratory or pharmacy staff and their supervisors	432 (0 - 138)	1.1 (0.66 – 1.83)
	Socio-educators, animators, dieticians, occupational therapists,	248 (0 - 836)	0.66 (0.39 - 1.13)
	physiotherapists, electro-radiology technicians and all paramedics		
	in contact with patients, and their supervisors		
	Auxiliary nurses and childcare assistants	522 (13 - 1032)	1.32 (0.95 - 1.85)
	Nursing executives, specialized nursing executives, midwife coordinators	243 (0 - 1306)	0.61 (0.25 – 1.53)
	Nurses and childcare nurses	457 (20 - 894)	1.11 (0.80 – 1.56)
	Technical staff	484 (0 – 1216)	1.23 (0.82 - 1.84)

involved a 4-wheel vehicle, again similar to that found in the Rhône register [13], at a national level for fatal commuting road crash and in Australia [14, 16].

We observed a higher risk of commuting road crashes for 2016 compared with 2012 (RR = 1.3, 95% CI = 0.9–1.7). This is partly due to the higher risk for auxiliary nurses and childcare assistants (RR = 2.2, 95% CI = 1.1–4.5) but also the three times higher risk for males in 2016 compared with 2012 (RR = 3.7, 95% CI = 2–7). There was a 1.2% increase in the rate of commuting road crash in the general population at the national level between 2015 and 2016 and a higher frequency index was also reported for the Rhône Alpes region in 2016 [13]. An increasing frequency index was also reported for the hospital sector at the national level [10].

Over the 5-year study period the RR of commuting road crash for service agents was 1.6 (95% CI = 1.1-2.4) with the highest RR of 2.7 (95% CI = 1.0-7.0) observed in 2014. This increased risk could be due to the particularly high physical constraints and the resulting fatigue caused by this work. Several studies have reported a potential association between road crash and fatigue, lack of sleep, high mental workload at work and work rhythms [17-22]. It is thought that these factors could also explain the excess risk for commuting road crashes observed among nurses in the United States [23-25]. The risk for traffic road crash was reported to be ten times higher at night than during the day, after adjusting for traffic intensity [26]. A quarter of the accidents took place in the evening or at night in our study. In Spain, self-perceived risk as well as accident incidence was higher amongst those in nursing professions [27]. A report published by the French Agency for Food, Environmental and Occupational Health & Safety (ANSES) in 2016 suggested that atypical working hours can lead to more frequent and more severe crashes, with a two-fold increase in the risk of commuting road crash and 'near accidents' due to the sleep disorders caused by the atypical working hours [28]. Recently, commuting crashes' features

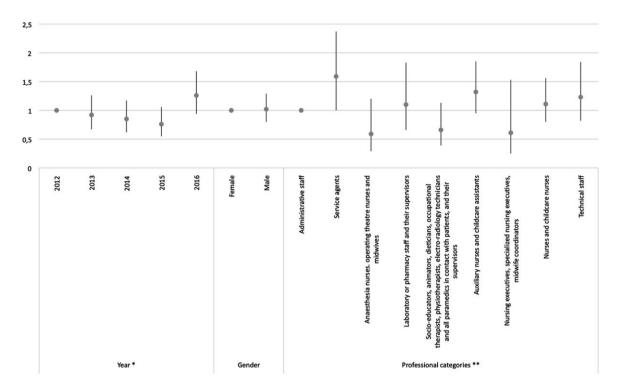


Fig. 2. Crude relative risks and 95% confidence intervals of commuting accidents by year, gender and occupational category.

were found to be associated with demographic and job-related variables of professional drivers in Spain [29].

In France, atypical work rhythms are defined as alternating work in shifts of 2×8 hours (either a morning shift from 6 am to 2 pm or an afternoon shift from 2 pm to 10 pm), with the night shift comprising 10 hours of work. The 2×12 hours shift schedule consists of a maximum of 12 hours per work day, followed by a daily rest period of at least 12 consecutive hours and a weekly rest period of at least 36 consecutive hours. Employees may not work more than three consecutive 12-hour day shifts.

One review published in 1997 suggested that there was a clear circadian rhythm in road crash risk, while a more recent review published in 2011 concluded that while there appeared to be good evidence for circadian influences and the risk of road crash, the peak occurred earlier than would be expected, suggesting confounding from other factors, such as time since waking [30, 31]. However, exposure to risk such as distance from home to work could explain this higher risk for service agents, with a place of residence possibly more distant than others and therefore a higher risk of crash. This is supported by a more recent study that found that primary care professionals who travel more than 30 km per day had a higher accident incidence [27].

We found that 41% of the workers had several road accidents in the studied period. History of accidents is a well-described risk factor [32]. A study of minibus drivers showed that those involved in a second accident shortly after a first had an elevated risk of a third accident [33]. This "accident proneness" [34] is found in road accidents as well as in work accidents in general. In on-duty accidents, however, occupational factors may also be involved [18, 35]. Driving behaviours could explain this history of accidents in a short lap of time.

Our study was carried out in the second largest hospital group in France over a 5-year period. To date, few studies have focused on non-physician healthcare personnel with this detailed level of description. We cannot exclude a possible bias from underreporting of commuting road crashes for the non-physician staff.

Our study included commuting road crash victims who declared their crash to the occupational medicine service. Many of the crash did not require hospital care and were, therefore, probably of low severity, which could partly explain the higher rate

	Year					
		2012	2013	2014	2015	2016
Female	Incidence rate (95% CI)	474 (360–588)	390 (285-494)	392 (287-496)	400 (294–506)	551 (427-675)
	Relative risk (95% CI)	1	1	1	1	1
Male	Incidence rate (95% CI)	420 (214-625)	553 (316-789)	396 (196-597)	185 (48-322)	691 (426–957)
	Relative risk (95% CI)	0.89 (0.51-1.53)	1.17 (0.71-1.9)	0.84 (0.41-1.69)	0.39 (0.16-0.95)	1.46 (0.78-2.71)
Administrative staff	Incidence rate (95% CI)	581 (287-875)	360 (125-595)	277 (72-482)	357 (124-591)	395 (150-639)
	Relative risk (95% CI)	1	1	1	1	1
Service agents	Incidence rate (95% CI)	626 (238-1014)	612 (212-1012)	739 (281–1196)	317 (06-627)	831 (340-1322)
	Relative risk (95% CI)	1.08 (0.49-2.39	1.70 (0.68-4.28)	2.67 (1.02-6.99)	0.89 (0.27-2.87)	2.11 (0.9-4.94)
Anaesthesia nurses, operating theatre	Incidence rate (95% CI)	133 (0-395)	262 (0-626)	515 (10-1021)	130 (0-385)	127 (0-377)
nurses and midwives	Relative risk (95% CI)	0.23 (0.03-1.73)	0.73 (0.16-3.37)	1.86 (0.55-6.34)	0.36 (0.05-2.87)	0.32 (0.04-2.52)
Laboratory and pharmacy staff and their	Incidence rate (95% CI)	324 (0-690)	546 (67-1025)	217 (0-518)	649 (130-1169)	426 (09-843)
supervisors	Relative risk (95% CI)	0.56 (0.16-1.92)	1.52 (0.51-4.52)	0.78 (0.16-3.77)	1.82 (0.65-5.09)	1.08 (0.34-3.43
Socio-educators, animators, dieticians,	Incidence rate (95% CI)	367 (45-688)	437 (87–787)	221 (0-472)	146 (0-347)	143 (0-341)
occupational therapists, physiotherapists, electro-radiology technicians and all paramedics in contact with patients, and their supervisors	Relative risk (95% CI)	0.63 (0.23–1.73)	1.21 (0.43–3.41)	0.8 (0.21–3.08)	0.41 (0.09–1.88)	0.36 (0.08–1.65)
Auxiliary nurses and childcare assistants	Incidence rate (95% CI)	389 (192-585)	437 (230-645)	491 (270-712)	413 (211-615)	885 (587-1182)
	Relative risk (95% CI)	0.67 (0.33–1.37)	1.22 (0.54–2.72)	1.77 (0.75–4.21)	1.16 (0.51–2.61)	2.24 (1.11–4.53)
Nursing executives, specialized nursing	Incidence rate (95% CI)	480 (0–1144)	480 (0–1144)	0 (0-0)	0 (0-0)	252 (0–746)
executives, midwife coordinators	Relative risk (95% CI)	0.83 (0.19–3.6)	1.33 (0.29–6.15)	_	-	0.64 (0.08–4.97
Nurses and childcare nurses	Incidence rate (95% CI)	529 (317–741)	328 (162–494)	393 (211-574)	389 (209-569)	559 (344–774)
	Relative risk (95% CI)	0.91 (0.48–1.73)	0.91 (0.4–2.08)	1.42 (0.59–3.39)	1.09(0.49-2.42)	1.42 (0.68–2.93)
Technical staff	Incidence rate (95% CI)	411 (106–715)	570 (217–923)	339 (68–611)	338 (68–608)	776 (354–1198)
	Relative risk (95% CI)	0.71 (0.29–1.73)	1.58 (0.65–3.89)	1.23 (0.41–3.64)	0.95 (0.34–2.65)	1.97 (0.86-4.47

Table 3 Incidence rate of commuting accidents per 100,000 employees and relative risks by gender and professional categories by year

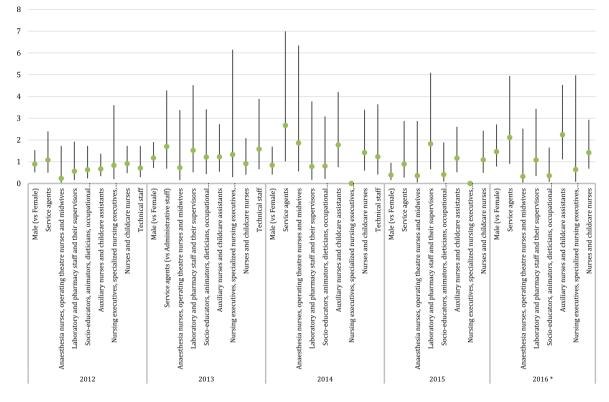


Fig. 3. Crude relative risks and 95% confidence intervals of commuting accidents by gender and occupational category per year.

observed in this paper compared with the rate in the general population from the Rhône Register. Conversely, the fact that we included crashes with no vehicle involved in our analyses does not explain the higher rate observed, since these crash concern only seven people (less than 2% of all crashes).

5. Conclusion

A significantly higher risk of commuting road crashes was observed for service agents and, to a lesser extent, for auxiliary nurses and childcare assistants, compared with administrative employees, which could be due to professional factors such as atypical schedules. Hospitals are changing working patterns; for example, introducing 12-hour shifts, to replace 8-hour ones, to enable 24 h cover while reducing costs. It is important to know whether this contributes to an increased risk of crash [36]. A nested case-control study in the cohort, considering account risk exposure, could help to clarify the influence of these schedules (alternating and night). In addition, the identification of professional categories most at risk would improve the targeting of road crash prevention campaigns in the population. This study allowed us to examine the effects of changes in work rhythm. Will the generalization of the 12-hour shifts both increase the fatigue for workers and road commuting accidents? It will be important in the future to improve the research and knowledge about commuting accidents with these new changes in work rhythms in industrialized countries.

Acknowledgments

The authors would like to thank the IT department at the University Hospital Centre. They also acknowledge translation and editorial services provided by Margaret Haugh, MediCom Consult, Villeurbanne, France.

Conflict of interest

None to report.

References

- French Health Insurance Occupationnal risks. [Business report - 2012] [Internet]. 2013. Available from: http://www. risquesprofessionnels.ameli.fr/fileadmin/user_upload/docu ment_PDF_a_telecharger/brochures/Rapport_gestion_2012. pdf
- [2] Johnston T, Kristman V, Brison R. Descriptive analysis of work and non-work related motor vehicle collisions in Kingston, Ontario. Work. 2012;43:115-21.
- [3] Thygerson S, Merrill R, Cook L, Thomas A. Comparison of factors influencing emergency department visits and hospitalization among drivers in work and nonwork-related motor vehicle crashes in Utah, 1999-2005. Accid Anal Prev. 2011;43:209-13.
- [4] Hours M, Fort E, Charbotel B, Chiron M. Jobs at risk of work-related road crashes: An analysis of the casualties from the Rhône Road Trauma Registry (France). Saf Sci. 2011;49(8-9):1270-6.
- [5] Fort E, Pélissier C, Fanjas A, Charnay P, Charbotel B, Bergeret A, et al. Road casualties in work-related and private contexts: Occupational medical impact. Results from the ESPARR cohort. Work. 2018;60(1).
- [6] French Health Insurance Occupationnal risks. [Annual report - 2017] [Internet]. 2018. Available from: https:// assurance-maladie.ameli.fr/sites/default/files/2018-12_rap port-annuel-2017-risques-professionnels_assurancemaladie.pdf
- [7] Charbotel B, Chiron M, Martin JL, Bergeret A. Workrelated road accidents in France. Eur J Epidemiol. 2001;17:773-8.
- [8] Fort E, Bouffard E, Charnay P, Bernard M, Boisson D, Laumon B, et al. Return to work following road accidents: Factors associated with late work resumption. J Rehabil Med. 2011;43(4):283-91.
- [9] French Health Insurance Occupationnal risks. [Annual report - 2016] [Internet]. 2017. Available from: https://www. ameli.fr/sites/default/files/ra-risques-professionnels-2016_ assurance-maladie.pdf
- [10] National pension fund for local government employees. [2017 Hospital sector statistical report] [Internet]. 2018. Available from: https://www.cnracl.retraites.fr/sites/ default/files/celine.thenieres/rapport Hospitalier 2017.pdf
- [11] French Health Insurance. [Commuting accidents] [Internet]. 2015. Available from: https://www.securite-sociale.fr/ files/live/sites/SSFR/files/medias/CCSS/2015/FICHE_ECL AIRAGE/CCSS-FICHE_ECLAIRAGE-2015-LES_ACCI DENTS_DE_TRAJET.pdf
- [12] Wacholder S. Binomial regression in GLIM: estimating risk ratios and risk differences. Am J Epidemiol [Internet]. 1986 [cited 2021 Sep 14];123(1):174-84. Available from: https://pubmed.ncbi.nlm.nih.gov/3509965/
- [13] [The Rhône Registry of road traffic accident victims -Activity report - 2017] [Internet]. 2018. Available from: http://www.revarrhone.org/wp-content/uploads/2018/04/ RegistreRapActiv2017_2.pdf
- [14] Boufous S, Williamsom A. Work-related traffic crashes: A record linkage study. Accid Anal Prev [Internet]. 2006;38:14-21. Available from: http://www.sciencedirect. com/science?_ob=MImg&_imagekey=B6V5S-4GPW3MK -2-8&_cdi=5794&_user=1697204&_orig=search&_coverD ate=01%2F31%2F2006&_sk=999619998&view=c&wchp =dGLbVzW-zSkzk&md5=bb5873975cd19a7f772a784274 cbafec&ie=/sdarticle.pdf LB - Manu 105

- [15] López-Ruiz M, Martínez JM, Pérez K, Novoa AM, Tobías A, Benavides FG. Impact of road safety interventions on traffic-related occupational injuries in Spain, 2004-2010. Accid Anal Prev [Internet]. 2014;66:114-9. Available from: http://www.sciencedirect.com.docelec.univ-lyon1.fr /science/article/pii/S0001457514000165
- [16] Mitchell R, Driscoll T, Healey S. Work-related road fatalities in Australia. Accid Anal Prev [Internet]. 2004; 36:851-60. Available from: https://doi.org/10.1016/j.aap. 2003.06.002
- [17] Philip P, Vervialle F, Le Breton P, Taillard J, Horne JA. Fatigue, alcohol, and serious road crashes in France: factorial study of national data. Br Med J. 2001;322:829-30.
- [18] Chiron M, Bernard M, Lafont S, Lagarde E. Tiring job and work related injury road crashes in the GAZEL cohort. Accid Anal Prev [Internet]. 2008;40:1096-104. Available from: http://www.ncbi.nlm.nih.gov/entrez/query. fcgi?cmd=Retrieve&db=PubMed&dopt=Citation&list_uids =18460378
- [19] Di Milia L, Rogers NL, Åkerstedt T. Sleepiness, Long Distance Commuting and Night Work as Predictors of Driving Performance. PLoS One [Internet]. 2012;7:e45856. Available from: http://www.ncbi.nlm.nih. gov/pmc/articles/PMC3448712/pdf/pone.0045856.pdf
- [20] Swanson L, Drake C, Arnedt J. Employment and drowsy driving: a survey of American workers. Behav Sleep Med [Internet]. 2012 Oct [cited 2021 Sep 14];10(4):250-7. Available from: https://pubmed.ncbi.nlm.nih.gov/2294 6734/
- [21] Fort E, Ndagire S, Gadegbeku B, Hours M, Charbotel B. Working conditions and occupational risk exposure in employees driving for work. Accid Anal Prev [Internet]. 2016;89:118-27. Available from: http://www.sciencedire ct.com.docelec.univ-lyon1.fr/science/article/pii/S0001457 516300227
- [22] Kalsi J, Tervo T, Bachour A, Partinen M. Sleep versus non-sleep-related fatal road accidents. Sleep Med [Internet]. 2018 Nov 1 [cited 2021 Sep 14];51:148-52. Available from: https://pubmed.ncbi.nlm.nih.gov/30179735/
- [23] Lockley SW, Barger LK, Ayas NT, Rothschild JM, Czeiler CA, Landrigan CP, et al. Effects of health care provider work hours and sleep deprivation on safety and performance. Jt Comm J Qual patient Saf. 2007;33:7-18.
- [24] Scott LD, Hwang WT, Rogers AE, Nysse T, Dean GE, Dinges DF. The relationship between nurse work schedules, sleep duration, and drowsy driving. Sleep [Internet]. 2007;30:1801-7. Available from: http://www.ncbi.nlm.nih. gov/pmc/articles/PMC2276124/pdf/aasm.30.12.1801.pdf
- [25] Gold D, Rogacz S, Bock N, Tosteson T, Baum T, Speizer F, et al. Rotating shift work, sleep, and accidents related to sleepiness in hospital nurses. Am J Public Health [Internet]. 1992 [cited 2021 Sep 14];82(7):1011-4. Available from: https://pubmed.ncbi.nlm.nih.gov/1609900/
- [26] Langlois P, Smolensky M, Hsi B, Weir F. Temporal patterns of reported single-vehicle car and truck accidents in Texas, U.S.A. during 1980-1983. Chronobiol Int [Internet]. 1985 [cited 2021 Sep 14];2(2):131-40. Available from: https://pubmed.ncbi.nlm.nih.gov/3870843/
- [27] Díez-Juárez M, Naviero-Rilo J, Pérez-La Orden A. [Road safety in work commuting for primary care profesionals]. Semergen [Internet]. 2013 Apr [cited 2021 Sep 15];39(3):130-8. Available from: https://pubmed.ncbi.nlm. nih.gov/23540985/
- [28] Avis de l'Anses Rapport d'expertise collective. [Assessment of health risks related to night work] [Internet].

2016. Available from: https://www.anses.fr/fr/system/files/AP2011SA0088Ra.pdf

- [29] Llamazares J, Useche S, Montoro L, Alonso F. Commuting accidents of Spanish professional drivers: when occupational risk exceeds the workplace. Int J Occup Saf Ergon [Internet]. 2021 [cited 2021 Sep 15];27(3):754-62. Available from: https://pubmed.ncbi.nlm.nih.gov/31132927/
- [30] Folkard S. Black times: temporal determinants of transport safety. Accid Anal Prev [Internet]. 1997 [cited 2021 Sep 14];29(4):417-30. Available from: https://pubmed.ncbi.nlm.nih.gov/9248500/
- [31] Williamson A, Lombardi D, Folkard S, Stutts J, Courtney T, Connor J. The link between fatigue and safety. Accid Anal Prev [Internet]. 2011 Mar [cited 2021 Sep 14];43(2):498-515. Available from: https://pubmed.ncbi. nlm.nih.gov/21130213/
- [32] Meuser TM, Carr DB, Ulfarsson GF. Motor-vehicle crash history and licensing outcomes for older drivers reported as medically impaired in Missouri. Accid Anal Prev [Internet]. 2009;41:246–52. Available from: http://www.sciencedirect. com/science?_ob=MImg&_imagekey=B6V5S-4V7658M-1-9&_cdi=5794&_user=1697204&_pii=S0001457508002 224&_orig=search&_coverDate=03%2F31%2F2009&_sk =999589997&view=c&wchp=dGLbVlz-zSkWA&md5= d52b68810e6c9433da65833fd063381f&ie=/sdarticle.pdf

- [33] Hamed MM, Jaradat AS, Easa SM. Analysis of commercial mini-bus accidents. Accid Anal Prev [Internet]. 1998;30:555–67. Available from: http://www.sciencedirect. com/science?_ob=MImg&_imagekey=B6V5S-3V728G9-1-P&_cdi=5794&_user=1697204&_pii=S0001457598000 219&_orig=search&_coverDate=09%2F30%2F1998&_sk= 999699994&view=c&wchp=dGLbVtb-zSkWb&md5=dc 1580b74ec4359c7fea88583ba7f1df&ie=/sdarticle.pdf
- [34] Visser E, Pijl YJ, Stolk RP, Neeleman J, Rosmalen JGM. Accident proneness, does it exist? A review and metaanalysis . Accid Anal Prev [Internet]. 2007;39:556–64. Available from: http://www.sciencedirect.com/science?_ob =MImg&_imagekey=B6V5S-4MBC002-2-1&_cdi=5794 &_user=1697204&_pii=S0001457506001746&_orig=sear ch&_coverDate=05%2F31%2F2007&_sk=999609996&vi ew=c&wchp=dGLzVzz-zSkzS&md5=d3c3bfccfd038a2 8e9eceef0f94a2fa6&ie=/sdarticle.pdf
- [35] Fort E, Pourcel L, Davezies P, Renaux C, Chiron M, Charbotel B. Road accidents, an occupational risk. Safety Sciences. 2010;48(10):1412–20.
- [36] Ledoyen JR, Waelli M. [12 hours, time to count...] [Internet]. 2015. Available from: https://documentation.ehesp. fr/memoires/2015/mip/groupe 32.pdf